

ESSENTIALS SERIES DESKTOP MONOCHROME PRINTER

Desktop Printer Built with the Office in Mind

The DX-B352P Essentials Series Monochrome Printer delivers an output speed of up to 35 pages per minute (ppm) with advanced durability to ensure years of reliable and carefree operation. Offering both wired and wireless network connectivity, along with a compact footprint, this printer can adapt to any busy office environment. The DX-B352P even makes changing supplies easy. Utilizing a single cartridge supply system, office users can quickly change all key components by simply replacing one cartridge.

Key Features

- Versatile A compact design combined with wireless networking capability makes the DX-B352P the ideal printer for offices with limited space.
- Productive Delivers crisp output every time for all your document formats via standard PCL®6 and PostScript®3™ printing protocols.
- Quick Setup Using a one-step installation process and an easy-to-use keypad, users can quickly control the print language, power settings, network configurations and security options.



DX-B352P shown with optional 550-sheet paper drawer.



Compact Design easily fits into small office spaces



Easy-to-use 2-line LCD operation panel



Print on envelopes and special media via bypass tray

Print capabilities to help your business gain a competitive advantage

- · Productive printing speeds up to 35 ppm
- Automatic two-sided function for duplex printing
- · Standard network and wireless network connectivity
- Compact design easily fits into small office spaces
- 1,200 x 1,200 dpi printing delivers clear, crisp images and text page after page

- · Standard PLC 6 and PostScript 3 printing
- Triple your printing with optional paper drawer 1,385-sheet maximum paper capacity
- · Auto-sleep mode creates less noise pollution and gives peace of mind
- · Standard and optional paper drawer hold up to legal size paper
- · Easily change all supplies using a single cartridge system

DX-B352P SPECIFICATIONS

Main Specifications	
Туре	Desktop monochrome printer
Display	2-line LCD Panel
Print System	Dry electrostatic transfer/Mono component/OPC drum/roller
	fusing/white LSU exposure
Output Size	Min. 5½" x 8½", Max. 8½" x 14"
Print Speed	35 ppm
First Print Time	8.5 seconds
(in seconds)*	
Warm Up Time	20 seconds
Paper Capacity	Standard: 285 Sheets, Maximum 1,385 Sheets
Paper Feed	Standard: (1) 250-sheet paper drawer (letter/statement
System	/legal/executive size) system and 35-sheet bypass tray
	(letter/statement/legal/executive/envelope size). Optional:
	(1) 550-sheet paper drawer (letter/statement/legal/
	executive size).
Paper Weights	Paper drawers: 16-28 lb. bond. Other paper types include
and Types	thin, plain, pre-printed, recycled, pre-punched, letterhead and
	color paper. Bypass tray: 16-19 lb. bond (thin paper),
	16-28 lb. bond (plain paper), Monarch/Com-10 envelope. Also,
	label paper, gloss paper, pre-printed paper, recycled,
	pre-punched, letterhead, color paper and OHP film.
Duplexing	Standard automatic duplex printing
CPU	600 MHz
Interface	RJ-45 Ethernet (10Base-T, 100Base-TX), Wireless IEEE802.11
	n/g/b), support WPS, USB 2.0 (1 device port, rear)
Printer Memory	256 MB
Firmware	Firmware can be updated by USB or wired network
Management	connection.
Device Setup	Web-based management/admin level login
Service/Functions	Remote access to toner level
Accessibility	Beep sound features on key entry, adjustment of key touch
Features	sound, screen timeout disable

Design and specifications subject to change without notice.

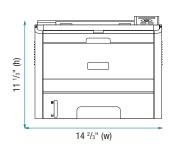
Main Specifications (continued) Environmental ENERGY STAR® Program Ver. 3.0 Standards AC 110 VAC, 60HZ, 8 A **Power** 0.5 kW or less Power Consumption Weight Approx. 20.7 lbs. **Dimensions** Approx. 14.6" (w) x 14.6" (d) x 11.3" (h) PDL PCL5e, PCL6/XL, PostScript 3 compatible, PDF Resolution Max. 1,200 x 1,200 dpi **Print Drivers** Windows® Server 2003, Server 2008, Server 2012, Windows XP, Windows Vista, Windows 7, Windows 8, Windows 8.1, Windows 10 x64, MAC OS (including 10.7 to 10.13) **Features** Wireless connectivity, duplex printing, driver delivery functions, toner save mode, power save mode, electronic sorting, N-up printing, image rotation, watermark Resident Fonts PCL5e, PCL6/XL,PS3, PDF Network Interface 10/100/1,000BaseTX, Ethernet, IEEE 802.11b/g/n, USB 2.0 (High Speed) Operating Systems Windows Server 2003, 2008 & 2012, Windows XP, Vista, 7, 8, 8.1, 10, Mac OS 10.7-10.13 Network Protocols Ipv4, DHCP, DNS, RAW (Port9100), LPD / LPR, SNMP (v1), SMTP, HTTP/HTTPS (v1.1) Printing Raw TCP and LPD (port 9100), AirPrint, Wireless IPP (default) **Protocols Network Security** SSL/TLS

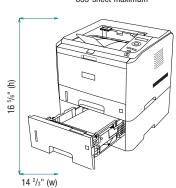
550-sheet Paper Feed Unit

Toner and Drum

Product Configuration







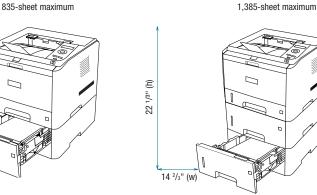
Optional Equipment

DDX-CS11

Supplies DX-B35TD

DX-B352P + DX-CS11

(1 additional drawer)







DX-B352P + DX-CS11

(2 additional drawer)





SHARP ELECTRONICS CORPORATION 100 Paragon Drive, Montvale, NJ 07645 1-800-BE-SHARP • www.sharpusa.com Sharp and My Sharp and all related trademarks are trademarks or registered trademarks of Sharp Corporation and/ or its affiliated companies. Windows and Windows Server are registered trademarks of Microsoft Corporation. PCL is a registered trademark of Hewlett Packard Company. PostScript is a registered trademark of Adobe Systems Inc. MacOS and Airprint are registered trademarks of Apple Inc. All other trademarks are the property of their respective owners.

^{*} May vary depending on product configuration, machine settings and operating and/or environmental conditions.